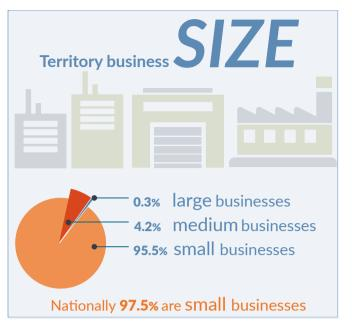
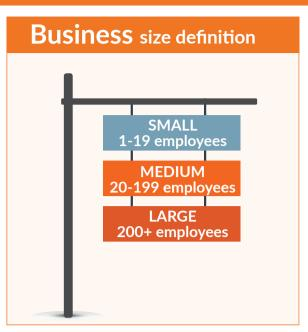
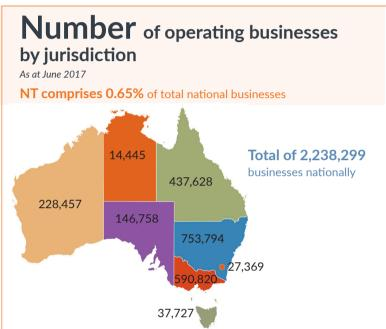
## **Northern Territory** Business Count Statistics as at June 2017

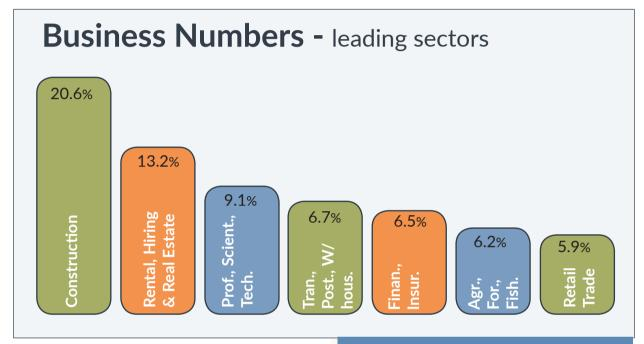





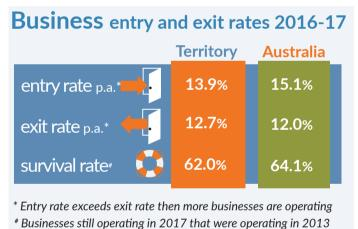












Territory business TURNOVER	
>\$10m	<b>1.6</b> %
\$5m - <\$10m	2.1%
\$2m - <\$5m	6.2%
\$1m- < \$2m	7.5%
\$200k - < \$1m	30.2%
\$50k - < \$200k	31.8%
<\$50k	20.6%

## business **AUSTRALIA** own computer **98**% use internet 90% own website **52**% take internet orders 31% use social media

